
School Improvement Staff Office of Quality Schools

Missouri DEPARTMENT OF ELEMENTARY & SECONDARY EDUCATION

MSIP 5, MSIP 6, and ESSA Implementation



A little humor...



We hope to be better than this Dilbert cartoon⁽²⁾



Let's Begin with Why

- □ MSIP
 - State
 - Classification
 - District (buildings)
 - Expectations
 - Information
 - Improvement

- ESSA (Title I)
 - Federal
 - Identification
 - Building (subgroups)
 - Ranking
 - Information
 - Improvement



Every Student Succeeds Act (ESSA)

Plan Approved – January 16, 2018

Plan Includes:

| Title I, Part A Improving Basic Programs | Title IV, Part B 21 st Century Learning Centers |
|---|--|
| Title I, Part C Education of Migrant Children | Title V, Part B Rural and Low-Income School |
| Title I, Part D Neglected, Delinquent, At-Risk | Title VII, Subpart B McKinney Vento |
| Title II, Part A Supporting Effective Instruction | |
| Title III, Part A English Language Acquisition | |
| Title IV, Part A: Student Support and Enrichment | |



- Waivers submitted for:
 - 1% Participation Rates for Students Taking MAP-A Assessment
 - Request from Reporting Requirements
 - Continue "Right Test, Right Time" Administration
 - Extension for Reporting Per Pupil Expenditures
- Waivers to be submitted:
 - Timeline for Identification of Comprehensive and Targeted Schools



Comprehensive Schools

- Comprehensive Support and Improvement (CSI) Identification:
 - Lowest 5% of Title I schools based on:
 - Academic Achievement (ELA and Math status)
 - Academic Growth (ES, MS) or Graduation Rate (HS)
 - Progress in Achieving English Language Proficiency
 - Attendance



Comprehensive Schools

Comprehensive Identification:

- All High Schools with Four-Year Graduation Rate of 67% or below
- Schools that Fail to Meet the Exit Criteria for Targeted Support and Intervention



Comprehensive Schools

Exit Criteria:

- Based on long-term goals and measures of interim progress
- Progress equal to or greater than the average step size for the "all students" group:
 - English Language Arts and Mathematics
 - Two out of most recent three years



Targeted Schools

- Targeted Identification:
 - Schools with a subgroup that performs like a CSI School
 - All traditional subgroups



Targeted Schools

Exit Criteria

- Based on long-term goals and measures of interim progress
- Progress equal to or greater than the average step size for the identified subgroup:
 - English Language Arts and Mathematics
 - Two out of most recent three years

History of State Accountability

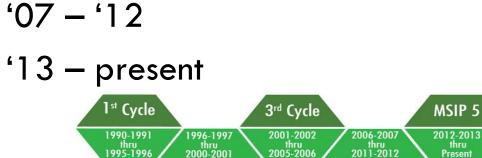
602 - 606

MSIP through the years

- □ 1st Cycle: '91 '96
- 2nd Cycle: '97 '01
- □ 3rd Cycle:
- 4th Cycle:

■ MSIP 5:

MSIP 6:



4th Cycle

2nd Cycle

MSIP Policy Goals

- Articulate the State's Expectations
- Distinguish Performance of Schools and Districts
- Empower all Stakeholders
- Promote Continuous Improvement and Innovation



Statutory Impact on Accountability

- RSMo 161.855 Cannot use the first year of a new assessment to lower classification
- RSMo 161.092 Cannot classify districts under new standards (MSIP 6) until 2-years after State Board of Education adoption



Assessment Implementation Schedule and MSIP Classification Schedule

| | 2017-2018 | 2018*-2019** | 2019-2020 | 2020-2021 | 2021-2022 ^{\$} | 2022-2023 | 2023-2024 |
|------------|-----------------------|------------------------------|------------------------|------------------------------|-------------------------|-----------------|-------------------------------|
| ELA/ MA | | | | ELA & MA full implementation | | | |
| sc | Science Field Test | Science Operational | | | | SC full impleme | ntation |
| SS | | Social Studies Field Test | Social Studies O | perational | | | SS full implementation |
| MSIP | MSIP 5 | MSIP 5 | MSIP 5/MSIP 6 Pilot | MSIP 6 Live - ELA/MA/SC | MSIP 6 Live - EL/ | a/ma/sc/ss | MSIP 6 Full implementation |

MSIP 5 Performance Standards

| Standard | K-8 | K-12 |
|--------------------------------|-----|------|
| Academic Achievement | 48 | 56 |
| Supersubgroup Achievement | 12 | 14 |
| Academic Subtotal | 60 | 70 |
| CCR/HSR | 10 | 30 |
| Attendance | 10 | 10 |
| Graduation | | 30 |
| Readiness Performance Subtotal | 20 | 70 |
| Total | 80 | 140 |



Targets and Points

- Status Targets for all subject areas and standards
- Points are awarded for each
 - Status
 - Progress
 - ELA, MA: Progress <or> Growth



The MSIP 5 2018 APR

- New ELA and Math assessments:
 - Post hoc analysis and level setting
 - Delayed calculation of APR
- Science
 - Field Test: No Data



APR Adjustments

IF 2018 points are less than 2017, then
□ (2017 pts earned) * (2/3) + (2018 pts earned) * (1/3)

IF 2019 points are less than the 2018 adj. then
□ (2018 adj) * (1/3) + (2019 pts earned) * (2/3)



Transitional APR Plan

| | 2017 | 2018 | 2019 | 2020 |
|--------------------|----------------|-----------|-----------|--------|
| 2017 ≤ 2018 ≤ 2019 | Points Awarded | Actual | Actual | Actual |
| 2017 > 2018 ≤ 2019 | Points Awarded | 2/3 + 1/3 | Actual | Actual |
| 2017 > 2018 > 2019 | Points Awarded | 2/3 + 1/3 | 1/3 + 2/3 | Actual |



Field Test Affects

- 2018:
 - No data or points for Science
 - □ APR denominator reduced by 20
- 2019:
 - No data or points for Social Studies
 - □ APR Denominator reduced by 10



Subgroup Achievement; CEP Change

- CEP makes S1 = S2
- 25% of districts are now CEP
- Poverty indicator will be Direct Certification
- Subgroup size and makeup will change
- Targets will be recalculated if necessary



Standard 3 CCR

- Standard 3*1-4 will exclude students coded both GO3 <u>&</u> MAP-A.
- These students will count for placement/followup in Standard 3*5-6.



Standard 4 Attendance

- Students who reach
 - □ 85% attendance will earn a weight of .25
 - □ 87.5% attendance will earn a weight of .5
 - □ 90% attendance will earn a weight of 1.0



Standard 5 Graduation Rate

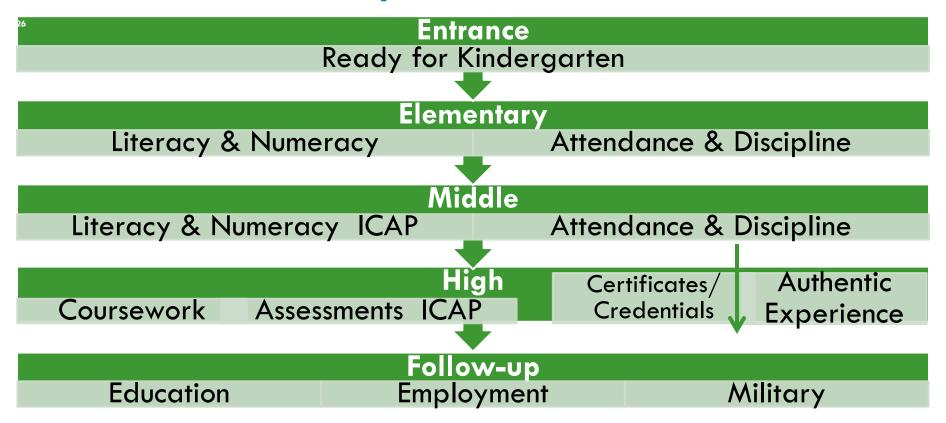
- ESSA disallows students who graduate *solely* on IEP goals from standard graduation rate.
- Students who are coded GO3 will be excluded from all rates (4, 5, 6, 7 year)



New Report Only Page

- Subgroups of 10 or more
 Accountability for ESSA & MSIP remains at 30
- Standard 1+2: Standard 3+4+5 Separately
- GO3 Graduates
- Success Ready Graduates (begin development and reporting)

Success-Ready Graduates





Status of MSIP 6

- Bring new board up to speed
- Adopt: Standards and Indicators
- Determine: Metrics, Reports, Cycle-length
- Implementation: 2020 or 2021



MSIP 6 Proposed Standards

- Performance Standards
 - Academic Achievement
 - Subgroup Achievement
 - Success-Ready Graduates
 - □ Graduation Rate



MSIP 6 Proposed Standards

- Process Standards
 - Effective Practices
 - Climate and Culture
 - Leadership and Governance



MSIP 6 Proposed Standards

- Resource Standards
 - Instruction
 - Class Size and Assigned Enrollments
 - Library Media Staff
 - Counseling Staff
 - Administration
 - Certification and Licensure
 - Planning Time



MSIP 6 Considerations

- Essential and "Deep Dive" Standards
- Performance + 14 Effective Practice and Resource
- Report more than just a "score"



Contact/Questions

Jocelyn Strand, Coordinator, School Improvement Kevin Freeman, Director, MSIP DESE.MSIP@state.mo.us